

Factory Direct Lighting

100 Shields Court, Markham, ON Canada L3R 9T5
Tel: 905-944-1210 • 1-855-533-0743 | Toll Fax: 1-855-533-3294
http://www.factorydirectlighting.ca

FDLED-3"-GIMBAL

3" Gimbal Round Recessed LED 8W

Type IC & Air-Tight



DESCRIPTION

Recessed 3" Gimbal Round LED With Integral Driver In Connection Box Fits Where No Other Recessed Fixture Can

Unique Design: Gimbal Yet Air-Tight Without Housing Needed

FEATURES & BENEFITS

1 3/4" Thin - Install Where Ceiling Space Is Limited

Type IC Rated - No Housing Required
Fast & Easy To Install - Save On Labour

Driver Inside Connection Box - No Junction Box Needed

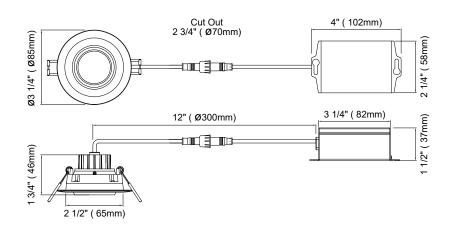
Directional Beam - Great for Sloped Ceilings and Highlighting Artwork

CRI 90 - True Colour Rendering

MOUNTING

Cut Hole In Ceiling And Snap Fixture In Opening With Attached Spring Clips Ceiling Clearance Required: 2 1/2" for Romex, 3 1/2" for MC or BX installations

SPECIFICATION					
Applications	Sloped Ceilings, Highlighting Artwork				
Energy Used	8 W				
Colour Temperature	3000K				
Light Output	550 lm				
Halogen Equivalent	50 W				
Beam Angle	40° Beam with 30° tilt and 360° rotation				
CRI	90				
Driver Input	120V AC 50/60 Hz				
Power Factor	0.98				
Dimming	TRIAC Dimmers 10% - 100%				
Approved Location	Insulated Ceiling & Damp Locations				
Air Tight	Yes				
Ambient Temperature	-40°F (-40°C) to +104°F (+40°C)				
Projected Life	70% Light Output at 50,000 Hours				
Certification	cETL, Energy Star				
Warranty	5 Years				





COMPLIANCE









Available Trims:







White

Black

Brushed Nickel

CHARACTERISTICS

Unique Design: Gimbal with 30° tilt and 360° rotation, Yet Air-Tight Without Housing Needed

Body: Durable, Die Cast Aluminum Alloy for Optimal Heat Dissipation

Paint: Oil Based Spray Painted - Scratch Resistant And Smooth Finish

LED: Epistar COB Custom Packaged by Hongli Tronic with LM80. Guaranteed 98% Lumen Maintenance After 6,000 Hours

Strict Binning To Ensure Consistent Light Colour

Driver: 4th Generation

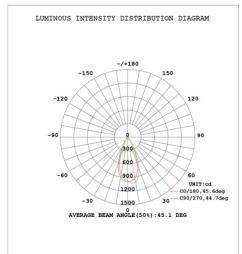
Connection Box: Saves Contractors Labour In Installation On Every Job

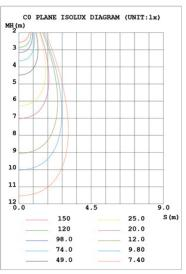
Testing: Every Single Driver Is Powered For Minimum 24 Hours Together With The Fixture That It Is Shipped With

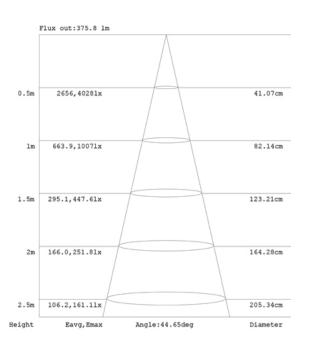
Every LED Is Visually Checked Before And After The PCB Is Mounted On The Fixture. NO Random Tests-We Hand Test Every Fixture & Driver.

PHOTOMETRIC DATA

Test:U:11	9.9V 1:0.06	10A P:7.253W	PF:0.9916 Lamp Flux:	632.877X1 1m	EII: 8	7.25 lm/t
MODEL	FDLED		Imax (cd)	1022	S/MH(CO/180)	0.70
NOMINAL	POWER (W)	0	LOR(%)	100.0	s/MH(C90/270)	0.65
RATED VO	LTAGE (V)	120	TOTAL FLUX(lm)	632.88	η UP,DN(C0-180)	0.0,54.
NOMINAL	FLUX (lm)	632.877	CIE CLASS	DIRECT	η UP,DN(C180-360)	0.0,45.
LAMPS IN	SIDE	1	η up(%)	0.0	CIBSE SHR NOM	0.50
TEST VOI	TAGE (V)	120	n down(%)	100.0	CIBSE SHR MAX	0.70









ORDERING GUIDE

FDLED-3-8W-3K -

WH : White BK : Black

Trim Finish

BN: Brushed Nick

Order 277V - 347V Optional Driver Separately



ACCESSORIES

Sold Separately



Low Volage Extension Cables 10FT FD-FLEX-10 20FT FD-FLEX-20



Rough-In Plates - FD-MP-3