

LED Mini Wall Pack - 13 watts with photo cell

SKU#104000



Factory Direct Lighting (2020) Ltd. www.fdlighting.ca Tel: 1-855-533-0743 1-905-944-1210 100 Shields Court Unit B Markham, Ontario Canada, L3R 9T5













LED Mini Wall Pack with brand new design has upgraded for security lighting, it's widely used at pathway, hallway, perimeter, patio, entrance, stairway, house, garden, garage, yard, warehouse, factory, store, street, porch. With premium driver and Dust-to-Dawn photocell, save up to 80% on energy and oprating cost. Inside with 50000-hour Lumileds LED chipset as light sources, it's ideal solution to replace conventional fixtures.

- Dusk-to-Dawn photocell available Auto turn on at dusk and off at dawn
- Unique slim shape design Uniform lighting distribution via PC lens
- Easy and fast installation Direct mounting on wall or with J-Box
- High efficiency output light efficiency is up to 120LPW
- Waterproof IP65 rating suitable for all kinds of weather
- Good energy saving save 80% electricity cost compared to traditional lamp
- 5 Years Warranty for whole fixture and power supply



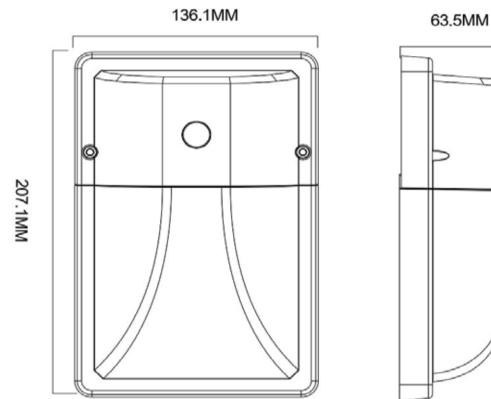
Specifications

Item No.	FDWPS-13-LED-5K-120-277V		
System Power(±5%)	12.8 W		
Electrical Data			
Input Voltage	100-277 VAC		
LED Driver	MINGLIGHT Driver		
Power Frequency	50/60Hz		
Power Factor	>0.9		
THD	<20%		
Optical Data			
System Efficacy	137.8 (±5%) Lm/W tested based on 5000K Ra70		
Luminous Flux (±5%)	1765LM		
LED Chip	Lumileds SMD3030		
Beam Angle	110°		
Light Color	5000K		
CRI	>70 Ra		
UGR	<19		
Temperature Data			
IP Rate	IP65 Rated		
Operating Temp	-40° ~ 131° F (-40° ~ 55° C)		
Ambient Temp	-4° ~ 104° F (-20° ~ 40° C)		
Storage Temp	-40° ~ 158° F (-40° ~ 70° C) R.H.≤85%		
Lifespan	≥50000Hrs (Ta=30°C@L70) Operating		
Fixture Material	Die casting Aluminium body		
Safety Certification	ETL, DLC		
Warranty	5 Years		
Dimension & Packing Data			
Product size (LxWxH)	207.1 x 136.1 x 63.5mm (8.15" x 5.36" x 2.5")		
Net Weight (Carton)	10.5 KGS (23.15 LBS)		
	11 KGS (24.25 LBS)		
Gross Weight (Carton)	11 KGS (24.25 LBS)		
Gross Weight (Carton) Carton size (LxWxH)	11 KGS (24.25 LBS) 74 x 30.5 x 23cm (29.13'' x 12'' x 9.06'')		

L.E.D. vs HPS / MH Equivalence		
LED	13W	
HPS / MH	50W	



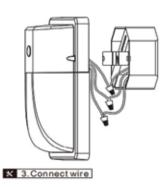
Dimensions



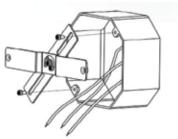
Installation Diagram



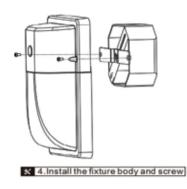
1. Install the cross screw



Factory Direct Lighting (2020) Ltd. www.fdlighting.ca Tel: 1-855-533-0743 1-905-944-1210



2. Install back plate to junction box



100 Shields Court Unit B Markham, Ontario Canada, L3R 9T5



Technical Specifications

#Certificate RoHS approved

This product is tested by independent lab.with all green material.

ETL / DLC approved

This product have passed ETL testing and is fully DLC approved. **IESNA LM-79 and LM-80 Testing** FDL fixture have been tested by independent lab. in accordance with IESNA LM-79 and LM-80 Testing

#LED Characteristices Lifespan

50000 hours LED lifespan based on1-10V DimmingIES LM-80 results and TM-21 Calculation.Smart Sensor

Color Consistency

7-step MacAdam Ellipse binning to achieve consistent one by one color.

Color Stability:

LED color temperature is warrantied to shift no more than 200K in CCT over a 50000 hours.

Color Uniformity:

FDL's range of CCT follows the guidelines of the American National standard for specification for the chromaticity of Solid State Lighting (SSL) Products,ANSI C78.377-2017

<u>#Smart Engine</u> Dimming Driver 1-10V Dimming optional Smart Sensor Built-in Photocell

#Installation

IES Classification:

80° beam angles, the lighting output produces a oval shape distribution to cover the area. **Mounting:**

This product is direct mounting on wall mounting or with J-box The application including Warehouse, patio, entrance, stairway, house, Garage, outdoor facilities.

#IP Rating

Ingress Protection rating of IP65 IP65 for dust and water

Greenity:

Mercury or UV free.RoHS compliant components.Package boxes are made with recyclable material.

#Smart solution

Description	Pictures	Function
Photocell		Auto turn on at dusk/night and off at dawn/daytime

#Trouble Shooting

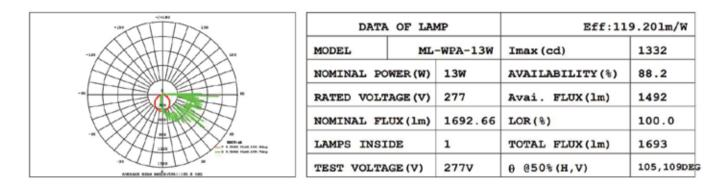
Problem	Possible Cause	Solutions
LEDs stop working	The power line is improperly connected.	Reconnect the power cable.
	The power plug is loose.	Firmly plug the power in.
	The LED driver malfunctions.	Replace with new driver.
	The LED chip is damaged.	Replace with new LEDs.
LEDs flash on and off	The output of the driver is abnormal.	Replace with new driver.
	The LED chip breaks down.	Replace with new LED chip.

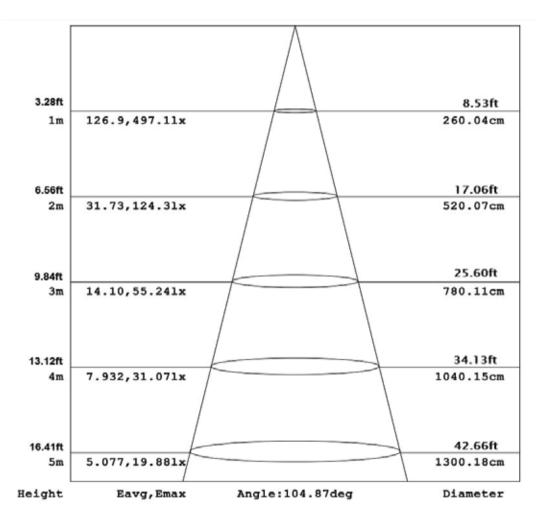
#Warranty

FDL warrants that our LED products will be free from defect in material and workmanship for a period of 5 years from the data of delivery to the end user including coverage of light output, color stability, driver performance and fixture.



Photometrics






Suggested mounting height for best illumination effect: 3 to 10 feet (1 - 3 meters)



Wall Pack is widely used in pathway, hallway, perimeter, patio, entrance, stairway, house, garden, garage, yard, warehouse, factory, store, street, porch

Project Cases



Factory Direct Lighting (2020) Ltd. www.fdlighting.ca Tel: 1-855-533-0743 1-905-944-1210 100 Shields Court Unit B Markham, Ontario Canada, L3R 9T5